



Year 1 Phonics Screening Check









What is phonics?

Children are taught to read by breaking down words into separate sounds or 'phonemes'. They are then taught how to blend these sounds together to 'say the sounds and read the word'.

We have a 30 minute phonics lesson each day and the children are encouraged to use these strategies to read and write in other lessons.

There are 40+ different sounds.

KS1 Phonics Screening Check

The Year I phonics screening check is not a formal test, but a way for teachers to ensure that children are making sufficient progress with their phonics skills to read words and that they are on track to become fluent readers who can enjoy reading for pleasure and for learning.

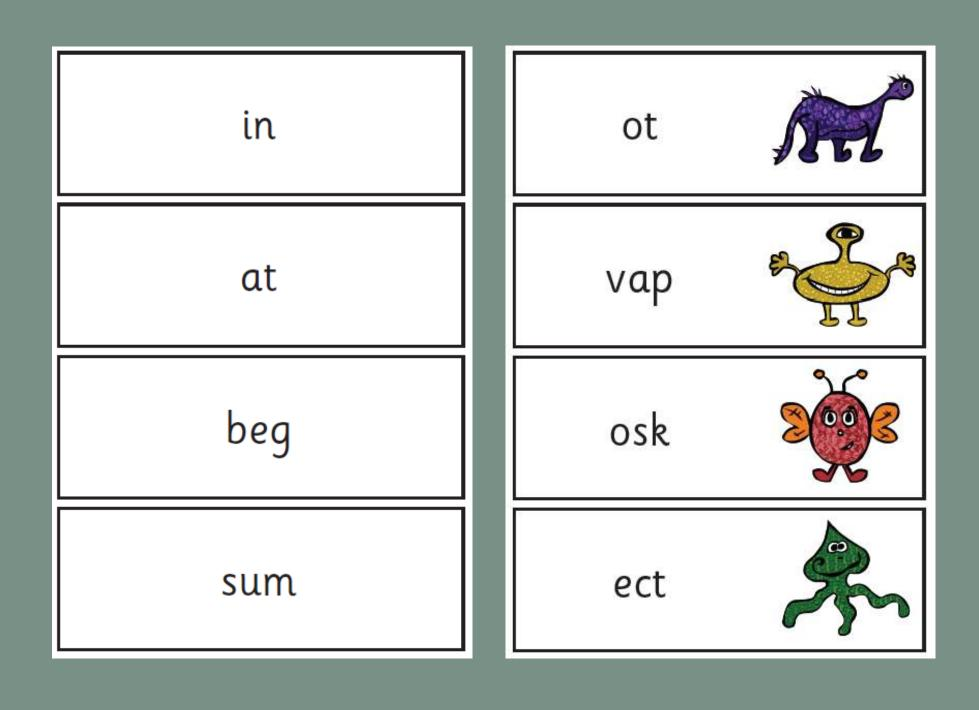
WHAT IS THE YEAR 1 PHONICS SCREENING CHECK?

The phonics screening check will be taken individually by all children in Year I in England – this began in June 2012. It is designed to give teachers and parents information on how your child is progressing in phonics. It will help to identify whether your child needs additional support at this stage so that they do not fall behind in this vital early reading skill.

HOW IS THE PHONICS SCREENING CHECK COMPLETED?

There are two sections in the 40-word check and it will assess phonics skills and knowledge learned through Reception and Year 1.

Your child will read four words per page for their teacher and they will most often do the check in one sitting of about <u>5-10</u> minutes.



HOW IS THE PHONICS SCREENING CHECK COMPLETED?

It is a school-based check to make sure that your child receives any additional support promptly, should they need it.

There will be a few practice words first to make sure your child understands the activity.

We have also regularly completed past papers – it will in no way be new to your child.

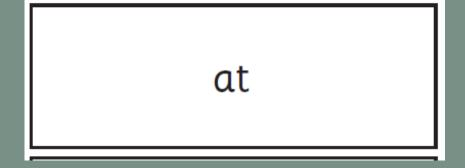
WHAT WILL IT CHECK?

It will check that your child can:

Sound out and blend graphemes in order to read simple words.

Read phonically decodable one-syllable and two-syllable words, e.g. cat, sand, windmill.

Read a selection of nonsense words which are referred to as alien words.





The 2022 Phonics Screening Check

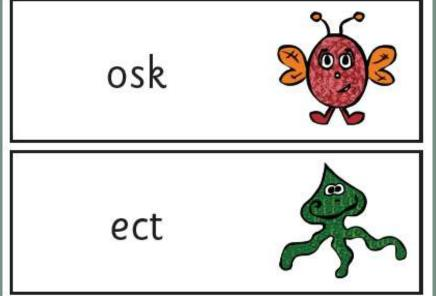
Word	Structure	Section 1 Initial Code	Extended Code	Polysyllabic
vvoru	Structure	Lance of the same		words
	0%	Nonsense word	ds	40
bem	cvc	U4		1
dax	cvcc	U7	32	
kig	cvc	U5	1 4	12
eld	vcc	U8	-	
besh	cvc	U11		
quab	ccvc	U11	ECU25 L10	
barp	cvc	3	ECU24 /ar/	
chell	cvc	U11	- 170 - 170 - 170 - 170 - 170 - 170 - 170 - 170 - 170 - 170 - 170 - 170 - 170 - 170 - 170 - 170 - 170 - 170 -	ľ
grux	cvcc	U9		ľ
smung	ccvc/cvcc*	U11		
nesk	cvcc	U8		1
foint	cvcc		ECU23 /oy/	
	100	Real words	70	26.
thud	cvc	U11	1	
hang	cvc/cvcc*	U11	35	35
coin	cvc	576	ECU23 /oy/	17
shell	cvc	U11	B	372
twig	ccvc	U9		Ř
flick	ccvc	U11		
vest	cvcc	U8		
horns	cvcc		ECU19 /or/	
		Section 2		
		Nonsense word	ds	
vair	cv	1	ECU20 /air/	
cloat	ccvc		ECU4	
tirt	cvc	l,	ECU6	
whike	cvc		ECU11 /ie/	
plunt	ccvcc	U10		
flards	ccvcc	50	ECU24 /ar/	
spran	cccvc	U10	7	
splew	cccv		ECU10 /oo/	
	AMT 100 000 000	Real words		
globe	ccvc		ECU4	1

teams	cvcc		ECU2	
bowl	cvc		ECU4	
chase	cvc		ECU1	
print	ccvcc	U10		
clouds	ccvcc		ECU8	
spree	cccv		ECU2	
stroke	cccvc		ECU4	
visit	cv cvc			IC
fabric	cv ccvc			IC
trapeze	ccv cvc			ECU2
concrete	cvc ccvc			ECU2
*accent				
dependent				

WHAT ARE ALIEN WORDS AND WHY ARE THEY INCLUDED?

These are words that are phonically decodable but are not actual words with an associated meaning e.g. brip, snorb. Alien words are included in the check specifically to assess whether your child can decode a word using phonics skills and not their memory.

osk beq ect sum



WHAT ARE ALIEN WORDS AND WHY ARE THEY INCLUDED?

The alien words will be shown to your child with a picture of an alien. This not only makes the check a bit more fun, but provides the children with a context for the nonsense word which is independent from any existing vocabulary they may have.

Crucially, it does not provide any clues, so your child just has to be able to decode it. Children generally find nonsense amusing so they will probably enjoy reading these words.

IS THERE A PASS MARK?

Historically the pass mark has been 32 out of 40.

However, if children do not reach the required standard, then the teacher will be in touch to discuss plans and offer additional, tailored support to ensure that your child can catch up.

Children progress at different speeds so not reaching score does not necessarily mean there is a problem. Your child will re-sit the check if needed in Year 2.

WHEN WILL THE SCREENING TAKE PLACE?

The screening will take place throughout the week beginning Monday 12th June. The children cannot retake the test at any other time so it is very important your child is in school during this week.

HOW CAN I HELP

Each week we will be doing a mock test with your child. We can then generate any of the words that they did not read correctly and print it off to come home for them to practice.

Please remind your children to 'say the sounds and read the word'. Where they are struggling with the sound, we would say 'this is the ____ sound in this word'. Eg the ai in rain.

PLEASE REMEMBER

Phonics is not the only thing needed to become a fluent reader.

Please continue to read with your child each night and encourage them to:

Say the sounds and read the word If they are stuck, encourage them to try the different sounds for that spelling until the word makes sense

And most importantly ENJOY READING!

QUESTIONS?

